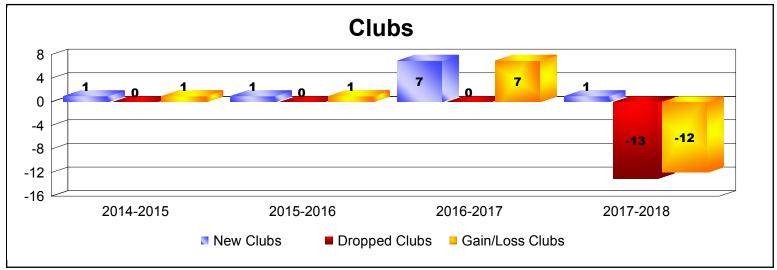
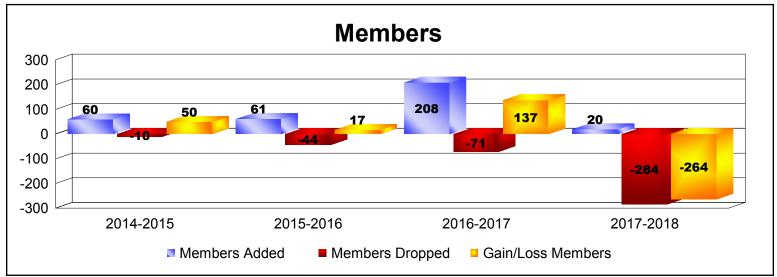
Disbanded Districts

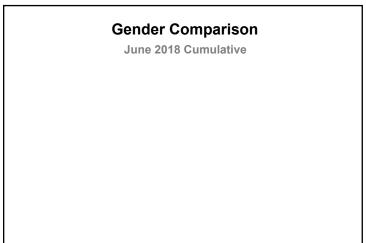
As of June 2018 Cumulative

Year	New Clubs	Dropped Clubs	Gain/ Loss Clubs	New Members	Charter Members	Reinstate Members	Transfer Members	Total Member Added	Total Members Dropped	Gain/ Loss Members
2014-2015	1	0	1	17	32	11	0	60	-10	50
2015-2016	1	0	1	0	46	15	0	61	-44	17
2016-2017	7	0	7	14	149	45	0	208	-71	137
2017-2018	1	-13	-12	0	20	0	0	20	-284	-264
Average	3	-3	-1	8	62	18	0	87	-102	-15









MBR0065 Page 1 of 1 10/3/2019 3:10:36PM